



YAMAHA MT09 TRACER TAIL TIDY

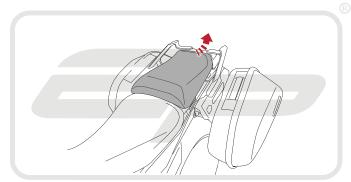
Product Reference - 13163

Kit Contents

- A 1 x Main Tail Tidy B 1 x Licence Plate Bracket ① 2 x M3 - 12 Screws C 1 x LED Light Unit D 1 x Wiring Connector (E) 1 x Reflector and Bracket © 2 x Mounting Spacers © 2 x M6 - 35 Screws
- (H) 2 x M6 25 Screws
 - - (J) 2 x Bullet Connectors
 - (K) 2 x Plastic Screws and Nuts
 - (L) 4 x M4 10 Screws
 - M 4 x M6 Washers
 - N 5 x Cable Ties



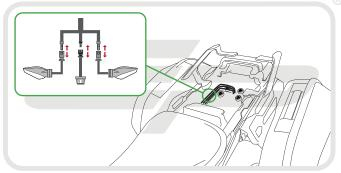








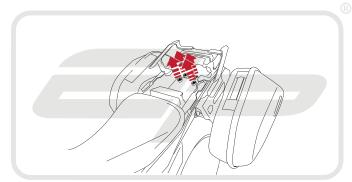








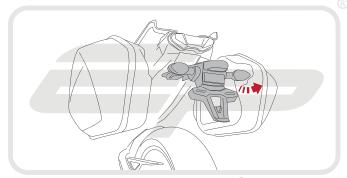








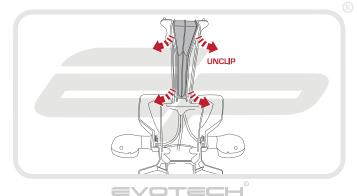








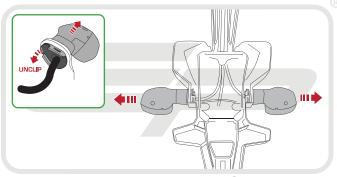






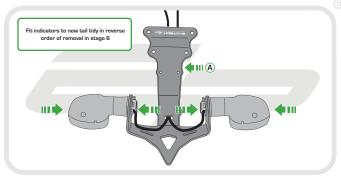








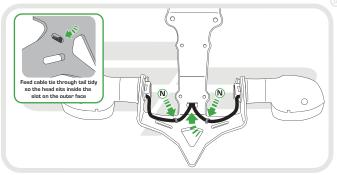








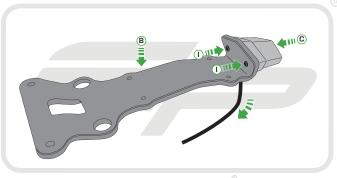








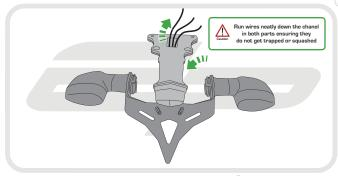






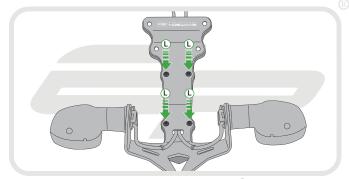








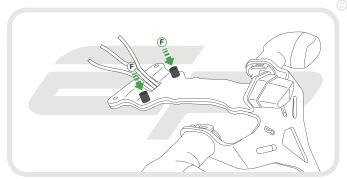








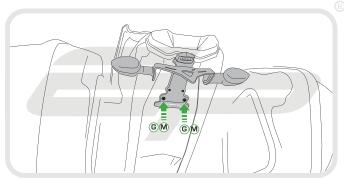








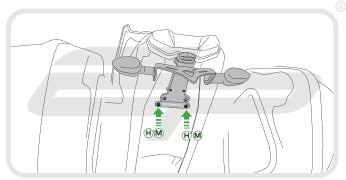








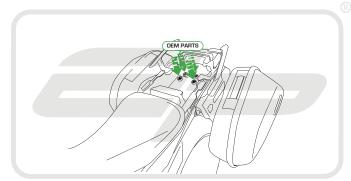








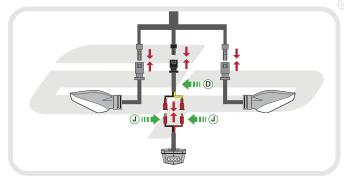





















Reflector Bracket Installation









After installation of your tail tidy ensure that the licence plate does not contact the rear tyre when suspension is fully compressed. Ensure all electrics including indicators, tail light, brake light and licence plate light lights are working correctly before riding the motorcycle. It is recommended that periodic inspections are made to ensure that all fixings are fully tightend.





www.evotech-performance.com